



قائمة الاسئلة 05:01 13-05-2025

المداواة الترميمية2-الرابع-طب وجراحة الاسنان- كلية طب وجراحة الفم والاسنان-درجة الامتحان(40)

دعبد الوهاب الخولاني

- 1) 1. What is a common cause of intrinsic tooth discoloration?
 - 1) A) Poor oral hygiene
 - 2) + B) Excessive fluoride exposure
 - 3) C) Smoking
 - 4) D) Consumption of coffee
- 2) 2. Which of the following is a common method for internal tooth bleaching?
 - 1) A) Dental bonding
 - 2) + B) Place a thick paste of H2O2/Na Perborate
 - 3) D) Dental crowns

3) 3. What is a common side effect of teeth whitening treatments?

- 1) A) Gum bleeding
- 2) + B) Tooth sensitivity
- 3) C) Increased plaque buildup
- 4) D) Bad breath

4) 4. Which type of discoloration is typically treated with veneers?

- 1) A) Extrinsic discoloration
- 2) + B) Intrinsic discoloration
- 3) C) Age-related discoloration
- 4) D) All of the above
- 5) 5. What is the purpose of a whitening tray in at-home whitening kits?
 - 1) A) To protect the gums
 - 2) + B) To hold the whitening gel in place
 - 3) C) To enhance the flavor of the gel
 - 4) D) To prevent tooth decay
- 6) 6. Which of the following substances is most commonly used in teeth whitening products?
 - 1) + A) Hydrogen peroxide
 - 2) B) Sodium fluoride
 - 3) C) Potassium nitrate
 - 4) D) Calcium carbonate
- 7) 7. Which of the following is an alternative treatment for discolored teeth that does not involve whitening?
 - 1) A) Dental implants
 - 2) + B) Veneers
 - 3) C) Teeth whitening gel
 - 4) D) Mouthwash
- 8) 8. What is the best way to maintain the results of teeth whitening?
 - 1) A) Avoid all foods and drinks
 - 2) + B) Regular dental check-ups and cleanings
 - 3) C) Use whitening toothpaste only
 - 4) D) Brush teeth less frequently
- 9) 9. Which of the following foods or drinks is least likely to cause staining on teeth?
 - 1) A) Coffee
 - 2) B) Khat chewing
 - 3) + C) Water
- 10) 10. What should be avoided immediately after a tooth whitening procedure?
 - 1) A) Brushing



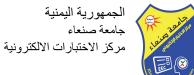
3)



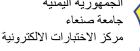
- 2) + B) Eating or drinking highly pigmented foods and drinks
 - C) Using toothpaste
- 4) D) Flossing
- 11) 11. What is the primary advantage of using CAD/CAM technology for creating crowns compared to traditional methods?
 - 1) A) Faster fabrication time
 - 2) B) Improved fitness
 - 3) C) Reduced need for multiple appointments
 - 4) + D) All of the above
- 12) 12. CAD/CAM technology can be used to create which of the following restorations?
 - 1) A) Crowns
 - 2) B) Bridges
 - 3) ____ C) Inlays/Onlays
 - 4) + D) All of the above
- 13) 13. What does CAD stand for in the term CAD/CAM?
 - 1) + A) Computer-Aided Design
 - 2) B) Computer-Aided Diagnosis
 - 3) C) Computer-Aided Delivery
 - 4) D) Computer-Aided Denture
- 14) 14. What does CAM stand for in the term CAD/CAM?
 - 1) A) Computer-Aided Design
 - 2) + B) Computer-Aided Manufacturing
 - 3) C) Computer-Aided Delivery
 - 4) D) Computer-Aided Denture
- 15) 15. What types of materials are commonly used in CAD/CAM systems for dental restorations?
 - 1) A. Gold and silver alloys
 - 2) + B. Composite resins and ceramics
 - 3) C. Amalgam
 - 4) D. Acrylic only
- 16) 16. Which of the following is NOT a component of a typical CAD/CAM system?
 - 1) A) Intraoral scanner
 - 2) B) 3D printer
 - 3) ____ C) Milling machine
 - 4) + D) Digital X-ray machine
- 17) 17. What is the primary purpose of an intraoral scanner in CAD/CAM dentistry?
 - 1) A) To make traditional impressions
 - 2) + B) To create a digital model of the patient's teeth
 - 3) C) To perform root canal therapy
 - 4) D) To diagnose periodontal disease
- 18) 18. What is the typical time frame for producing a dental restoration using CAD/CAM technology?
 - 1) A) Several days
 - 2) B) A few hours
 - 3) C) A few weeks
 - 4) + D) Immediate, during the same appointment
- 19) 19. CAD/CAM technology can be used to create restorations that are more:
 - 1) A) Esthetic
 - 2) B) Durable
 - 3) C) Biocompatible
 - 4) + D) All of the above



22)



- 20) 20. What is the first step in the CAD/CAM process for creating a dental restoration?
 - 1) A) Manufacturing restoration
 - 2) B) Designing the restoration
 - 3) + C) Scanning the patient's teeth
 - 4) D) Fitting the restoration
- 21) 21. What is the primary cause of edentulism?
 - 1) A) Aging
 - 2) B) Caries
 - 3) C) Trauma
 - 4) + D) All of the above
 - 22. What is the main advantage of dental implants over traditional dentures?
 - 1) _____ A) Lower cost
 - 2) + B) Improved esthetics and function
 - 3) C) Easier maintenance
 - 4) D) No need for surgery
- 23) 23. Which level of education in dental implant training involves live patient mentoring?
 - 1) A) Level 1
 - 2) B) Level 2
 - 3) C) Level 3
 - 4) + D) Level 4
- 24) 24. What is the Misch Bone Density Classification used for?
 - 1) A) To classify types of dental implants
 - 2) + B) To assess bone density for implant placement
 - 3) C) To determine the cost of implants
 - 4) D) To evaluate patient satisfaction
- 25) 25. What is the minimum required distance between an implant and the inferior alveolar canal?
 - 1) A) 0.5 mm
 - 2) B) 1 mm
 - 3) + C) 2 mm
 - 4) D) 5 mm
- 26) 26. What is the key characteristic of flapless implant surgery?
 - 1) A) Requires extensive suturing
 - 2) ____ B) Higher risk of bleeding
 - 3) + C) Mini-incision technique
 - 4) D) Longer recovery time
- 27) 27. Which material is most commonly used for dental implants?
 - 1) A) Zirconia
 - 2) B) PEEK
 - 3) + C) Titanium
 - 4) D) Stainless Steel
- 28) 28. The part of a dental implant that connects the crown to the fixture is called the:
 - 1) + A) Abutment
 - 2) B) Crown
 - 3) C) Fixture
 - 4) D) Gingiva
- 29) 29. The Misch bone density classification system categorizes bone quality into:
 - 1) A) 2 types
 - 2) B) 3 types
 - 3) + C) 4 types





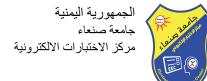


3)

30)

- 4) D) 5 types
 - 30. A flapless implant surgery involves:
 - 1) ____ A) a) A surgical incision in the gum tissue
 - 2) + B) b) No surgical incision in the gum tissue
 - C) c) A more invasive procedure
 - 4) D) d) A longer healing time
- 31) 31. What is a common indication for the use of anterior direct composite veneers?
 - 1) A) Severe tooth decay
 - 2) ____ B) Malocclusion
 - 3) + C) Discoloration of teeth
 - 4) D) Periodontal disease
- 32) 32. What is the primary advantage of using direct composite veneers compared to indirect veneers?
 - 1) _____ A) They are more durable.
 - 2) + B) They require less tooth preparation.
 - 3) C) They are less expensive.
 - 4) D) They are easier to shade match.
- 33) 33. Which of the following is a disadvantage of anterior direct composite veneers?
 - 1) _____ A) High cost
 - 2) + B) Susceptibility to staining
 - 3) C) Long-lasting durability
 - 4) D) Minimal tooth preparation required
- 34) 34. Which bonding agent is commonly used in the application of direct composite veneers?
 - 1) + A) Self-etching primer
 - 2) B) Glass ionomer cement
 - 3) C) Resin-modified glass ionomer
 - 4) D) Zinc phosphate cement
- 35) 35. What is the purpose of etching the tooth surface before applying composite veneers?
 - 1) ____ A) To remove decay
 - 2) + B) To create a rough surface for better bonding
 - 3) C) To whiten the teeth
 - 4) D) To shape the tooth
- 36) 36. Which of the following factors can cause tooth discoloration that composite veneers can address?
 - 1) A) Aging
 - 2) B) Smoking
 - 3) ____ C) Certain foods and beverages
 - 4) + D) All the above
- 37) 37. What is the role of a bonding agent in the veneer application process?
 - 1) A) To etch the tooth surface
 - 2) + B) To create a strong bond between the composite and the tooth
 - 3) C) To polish the veneer
 - 4) D) To shade the composite
- 38) 38. How can patients maintain their anterior direct composite veneers?
 - 1) A) By avoiding brushing
 - 2) B) By using alcohol-based mouthwash
 - 3) + C) By brushing and flossing regularly
 - 4) D) By consuming more staining foods
- 39) 39. What is the purpose of using a light cure device during the veneer application?
 - 1) A) To dry the teeth
 - 2) + B) To harden the composite resin





- 3) C) To polish the veneer
- 4) D) To etch the tooth
- 40) 40. What is an important post-operative instruction for patients with newly placed composite veneers?
 - 1) A) Avoid all foods for 24 hours
 - 2) + B) Avoid hard and sticky foods for a few days
 - 3) C) Brush immediately after placement
 - 4) D) Use mouthwash with alcohol