Department: Electrical Engineering







34. Course Specification of Electrical Machines

-	I. Course Identification and General Information:							
1.	Course Title:	Electrical Machines						
2.	Course Code & Number:	PME225						
			C.	Н		Total		
3.	Credit hours:	Th.	Tu.	Pr.	Tr.	Total		
		2	2	2	-	4		
4.	Study level/ semester at which this course is offered:	Third Year/ Second Semester						
5.	Pre –requisite (if any):	Electrical circuits 1&2						
6.	Co –requisite (if any):	NA						
7.	Program (s) in which the course is offered:	Computer Engineering and Control program			rol			
8.	Language of teaching the course:	English						
9.	Location of teaching the course:	Class & lab						
10.	Prepared By:	Assoc. prof. Dr. Radwan AL bouthigy				thigy		
11.	Date of Approval	2020						

II. Course Description:

This course is designed to provide principal concepts of electric machines as a major Electric system component. The course includes: Electromechanical energy conversion (EMEC) principles. The construction, classification, performance characteristics, analysis, parallel operation, testing and applications of: DC motors, DC and AC stepper motors, DC and AC servo motors, universal motor, Single-phase Synchronous Motors (Reluctance and Hysteresis) and linear motors as well as, starting and speed control of the different types of motors. Laboratory experiments and MATLAB simulation tool are carried out for different types of machines devices to verify the theoretical concepts.

Department: Electrical Engineering





	III. Course Intended learning outcomes (CILOs) of the course	Referenced PILOs
a1	Recognize operation principles, speed control and application in industrial system of various type of general-purpose DC motor and special machines.	A1
a2	Acquire knowledge to professionally design and analysis the special machines using computer simulators and practical experiments.	A2,A3
b1	Differentiate between the elements of special machines by their characteristics and construction.	B1
b2	Evaluate the modeling and design principles of DC motor special machines used in the process of designing the elements of systems.	В3
c1	Test and practically investigate the performance of DC motor and special machines by performing electrical, mechanical and related measurements such as: current, voltage, power speed, and torque.	C3
c2	Perform and evaluate practical design of industrial system using computer software such as Modelica, Simulink, LVSim, MATLAB.	C2,C4
d1	Develop students cooperative work though team work.	D1
d2	Encourage students self-learning of general IT skills through presentations.	D2,D5

(A) Alignment Course Intended Learning Outcomes of Knowledge and Understanding to Teaching Strategies and Assessment Strategies:					
Course Intended Learning Outcomes	Teaching strategies	Assessment Strategies			
a1- Recognize operation principles, speed control and application in industrial system of various type of general-purpose DC motor and special machines.	Lectures, Tutorial, interactive class discussions, laboratory experiments, Self-study. Homework	Assignments, Written exams, quizzes			
a2- Acquire knowledge to professionally design and analysis the DC motor and special machines using computer simulators and practical experiments.	Lectures, Tutorial, interactive class discussions, laboratory experiments, Self-study. Homework	Assignments, Written exams, quizzes			

Head of
Department
Asst. Prof. Dr.
Adel Ahmed Al-
Shakiri

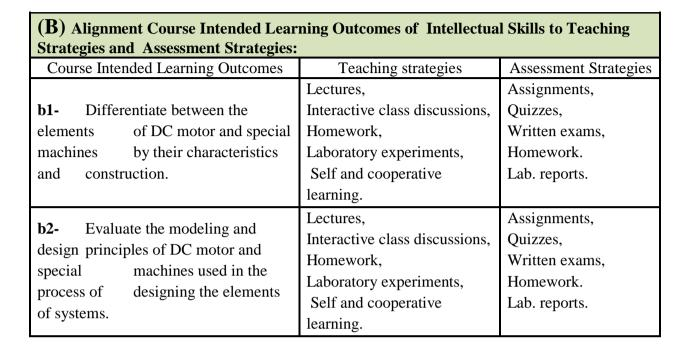
Quality Assurance Unit Assoc. Prof. Dr. Mohammad Algorafi

Dean of the Faculty Prof. Dr. Mohammed AL-Bukhaiti Academic Development Center & Quality Assurance Assoc. Prof. Dr. Huda Al-Emad

Department: Electrical Engineering







© Alignment Course Intended Learning Outcomes of Professional and Practical Skills to Teaching Strategies and Assessment Strategies:						
Course Intended Learning Outcomes	Course Intended Learning Outcomes Teaching strategies Assessment Strategies					
c1- Test and practically investigate the performance of DC motor and special machines by performing electrical, mechanical and related measurements such as: current, voltage, power speed, and torque.	Lectures, Interactive class discussion Exercises, Series of laboratory experiment, Self- study assignments and homework.	Quizzes Laboratory assignments and reports, Homework, Midterm and final exam.				
c2- Perform and evaluate practical design of industrial system using computer software such as Modelica, Simulink, LVSim, MATLAB.	Lectures, Interactive class discussion Exercises, Series of laboratory experiment, Self- study assignments and homework.	Quizzes Laboratory assignments and reports, Homework, Midterm and final exam.				

Head of
Department
Asst. Prof. Dr.
Adel Ahmed Al-
Shakiri

Department: Electrical Engineering





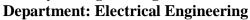
(D) Alignment Course Intended Learning Outcomes of Transferable Skills to Teaching Strategies and Assessment Strategies:					
Course Intended Learning Outcomes	Teaching strategies	Assessment Strategies			
d1- Develop students cooperative work though team work.	Lectures, Interactive class discussion, Self-study assignments and homework.	Laboratory reports, Assignments, Quizzes, Written exams, Lab. Exams, Homework.			
d2- Encourage students self- learning of general IT skills through presentations,		Laboratory reports, Assignments, Quizzes, Written exams, Lab. Exams, Homework.			

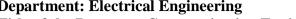
IV. Course Content:								
	A – Theoretical Aspect:							
Order	Units/Topics List	Learning Outcomes	Sub Topics List	Number of Weeks	Contact hours			
1.	Introduction to Electrical Machines	a1,a2,b1,b2	 Magnetic circuits Definition of DC motor. Torque development due to alignment of two fields and the concept of torque angle. Electro-magnetically induced emf. Elementary concept of an electrical machine 	1	2			
2.	DC motor	a1, a2, b1, c2,b2, d1, d2	 Main distinction between DC generators and motors. Types, Construction, Operation principles and application areas of DC motors. 	3	6			

Head of
Department
Asst. Prof. Dr.
Adel Ahmed Al-
Shakiri

Quality Assurance Unit Assoc. Prof. Dr. Mohammad Algorafi

Dean of the Faculty Prof. Dr. Mohammed AL-Bukhaiti Academic Development Center & Quality Assurance Assoc. Prof. Dr. Huda Al-Emad







Title of the Program: Communication Engineering and Networks


			 Performance characteristics and the equivalent circuit of DC motors. Speed control of DC motors. The mathematical and MATLAB model of DC motor. 		
3.	DC and AC stepper motor	a1, a2, b1, b2,	 Principle of operation of single-stack, variable-reluctance stepping motor. Principle of operation of multi-stack variable-reluctance stepping motor. Principle of operation of Hybrid Stepper Motors Comparison of stepper motor types 	3	6
4.	DC and AC servo motors	a1, a2, b1, b2, d1, d2	DC Servo motorAC servo motorThree phase servo motor	2	4
5.	universal motor	a1, a2, b1, b2, d1, d2,	 Principle of operation of a universal motor Applications of Universal Motors Torque-Speed characteristics of a universal motor Speed Control of Universal Motors Reversing direction of rotation of a universal motor 	2	4
6.	Single-phase Synchronous Motors	a1, a2, b1, b2, d1, d2	 Principle of operation of a reluctance motor Torque-Speed characteristics of a reluctance motor 	2	4

Head of
Department
Asst. Prof. Dr.
Adel Ahmed Al-
Shakiri

Quality Assurance Unit Assoc. Prof. Dr. Mohammad Algorafi

Dean of the Faculty Prof. Dr. Mohammed AL-Bukhaiti

Academic Development Center & Quality Assurance Assoc. Prof. Dr. Huda Al-Emad








Number of Weeks /and Units Per Semester			14	28	
7.	Linear motor	a1, a2, b1, b2, c1, c2, d1, d2	 Operation principles Construction, modeling and application of Permanent Magnet (PM) linear synchronous motors. And Wound Secondary type linear synchronous motors. 	1	2
			 Construction of a hysteresis motor Principle of operation of a hysteresis motor Torque-Speed characteristics of a hysteresis motor Applications of Hysteresis Motors Mathematical analysis for the developed torque in the hysteresis motor 		

В- ′	B- Tutorials Aspect:				
Order	Tutorial Skills List	Nº of Weeks	C.H.	CILOs	
1.	 Calculation of magnetic circuits, magnetic flux, flux density, magnetic field intensity, and permeability. Force and torque calculations. 		a1,a2,b1,b2		
2.	 Equivalent circuit of types DC motor. The performance characteristics. Graphical analysis Speed regulation The mathematical and Modelica and/or MATLAB model of DC motors. Speed – torque control of DC motors. 	3	6	a1,a2,b1,b2, c2,d1,d2	

Head of
Department
Asst. Prof. Dr.
Adel Ahmed Al-
Shakiri

Quality Assurance Unit Assoc. Prof. Dr. Mohammad Algorafi

Dean of the Faculty Prof. Dr. Mohammed AL-Bukhaiti Academic
Development
Center & Quality
Assurance
Assoc. Prof. Dr.
Huda Al-Emad





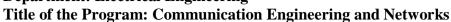


3.	 Equivalent circuit and equations types stepper motors. The performance characteristics. Graphical analysis Speed regulation The mathematical and Modelica and/or MATLAB model of stepper motors. Speed – torque control of stepper motors. 	a1,a2,b1,b2, c2,d1,d2			
4.	 Equivalent circuit and equations types servo motors. The performance characteristics. Graphical analysis Speed regulation The mathematical and Modelica and/or MATLAB model of servo motors. Speed – torque control of servo motors. 				
5.	 Equivalent circuit and equations types servo motors. The performance characteristics. Graphical analysis Speed regulation The mathematical and Modelica and/or MATLAB model of DC motors. Speed – torque control of servo motors. 	2	4	a1,a2,b1,b2, c2,d1,d2	
6.	 Equivalent circuit and equations types universel motors. The performance characteristics. Graphical analysis Speed regulation The mathematical and Modelica and/or MATLAB model universel motors. Speed – torque control of universel motors. 	1	2	a1,a2,b1,b2, c2,d1,d2	
7.	 Speed – torque control of universel motors. Equivalent circuit and equations types single phase synchronous motors. The performance characteristics. 				

Head of
Department
Asst. Prof. Dr.
Adel Ahmed Al-
Shakiri

Quality Assurance Unit Assoc. Prof. Dr. Mohammad Algorafi Dean of the Faculty Prof. Dr. Mohammed AL-Bukhaiti Academic Development Center & Quality Assurance Assoc. Prof. Dr. Huda Al-Emad

Department: Electrical Engineering





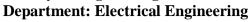




	 Graphical analysis Speed regulation The mathematical and Modelica and/or MATLAB model of single-phase synchronous motors. Speed – torque control of single-phase 			
	synchronous motors.			
8.	 Equivalent circuit and equations types linear motors motors. The performance characteristics. Graphical analysis Speed regulation The mathematical and Modelica and/or MATLAB model of linear motors. Speed – torque control of linear motors. 	1	2	a1,a2,b1,b2, c2,d1,d2
Number	Number of Weeks /and Units Per Semester		28	

C - Pı	C - Practical Aspect:					
Order	Tasks/ Experiments	Number of Weeks	Contact hours	Learning Outcomes		
1.	 Safety regulations and requirements in electrical laboratories. Experimental work outlines and requirements. Introduction to main laboratory devices and instrumentations. Introduction to main measurement devices. 	1	2	a1, a2, b1, b2, c1,c2		
2.	 Terminal characteristics of a separately, shunt, series and compound motors. Starting control of D.C motors 	3	6	a1, a2, b1, b2, c1, c2		
3.	Speed control Stepper motorsTorque-Speed characteristicsComputer modeling stepper motor	2	4	a1, a2, b1, b2, c1, c2		
4.	Speed control servo motorsTorque-Speed characteristics	2	4	a1, a2, b1, b2, c1, c2		

Head of Department Asst. Prof. Dr. Adel Ahmed Al-Shakiri Quality Assurance Unit Assoc. Prof. Dr. Mohammad Algorafi Dean of the Faculty Prof. Dr. Mohammed AL-Bukhaiti Academic Development Center & Quality Assurance Assoc. Prof. Dr. Huda Al-Emad











	 Computer modeling servo motor 			
5.	 Torque-Speed characteristics of a universal motor 	1	2	a1, a2, b1, b2, c1, c2
6.	 Torque-Speed characteristics of a reluctance motor 	1	2	a1, a2, b1, b2, c1, c2
7.	 Torque-Speed characteristics of a hysteresis motor 	1	2	a1, a2, b1, b2, c1, c2
8.	 Familiarize with practical a single-sided and double-sided linear induction motors. Determine the performance characteristics of single-sided motor. Computer modeling linear motor 	2	4	a1, a2, b1, b2, c1,c2
9.	■ Final Exam	1	2	a1,a2,b1,b2
Nı	umber of Weeks /and Units Per Semester	14	28	

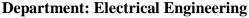
V. Teaching strategies of the course:

- Lectures.
- Interactive class discussion.
- Simulation Tools
- Series of laboratory experiment.
- Homework
- Project work

,	VI. Assignments:					
No	Assignments	Aligned CILOs(symbols)	Week Due	Mark		
1.	Comparison between types of DC motors	a1,a2,b1,b2,d2	3 rd	2.5		
2.	Design and implementation of stepper motor circuits using MATLAB tools	a1,a2,b1,b2,c2	5 th	2.5		
3.	Design and implementation of servo motor circuits using MATLAB tools	a1,a2,b1,b2,c2	7 th	2.5		
4.	Design and implementation of single-phase synchronous motor circuits using MATLAB tools	a1,a2,b1,b2,c2	8 th	2.5		
5.	Project presentation	a1,a2,b1,b2	13 th	10		

Head of
Department
Asst. Prof. Dr.
Adel Ahmed Al-
Shakiri

Quality Assurance Unit Assoc. Prof. Dr. Mohammad Algorafi Dean of the Faculty Prof. Dr. Mohammed AL-Bukhaiti Academic Development Center & Quality Assurance Assoc. Prof. Dr. Huda Al-Emad







Total	20

VII	VII. Schedule of Assessment Tasks for Students During the Semester:						
No.	Assessment Method	Week Due	Mark	Proportion of Final Assessment	Aligned Course Learning Outcomes		
1.	Quizzes	4 th ,7 th ,10 th , and 12 th	10	5%	a1,a2,b1,b2		
2.	Assignments & Homework, Tasks & Presentation	Weekly	20	10%	a1,a2,b1,b2,d1,d2		
3.	Mid-Term exam	8 th	40	20%	a1,a2,b1,b2		
4.	Final exam practical	15 th	30	15%	a1,a2,b1,b2,c1,c2,d2		
5.	Final Exam theory	16 th	100	50%	a1,a2,b1,b2		
	Total		200	100%			

VIII. Learning Resources:

Written in the following order: (Author – Year of publication – Title – Edition – Place of publication – Publisher).

1- Required Textbook(s) (maximum two).

- 1. E.G. Janardanan, 2014, 'Special electrical machines', PHI learning Private Limited, Delhi
- 2. Chapman s. j. (2005), Electric Machinery Fundamentals, 4th Edition, McGraw-Hill.

2- Essential References.

- 1. W. Leonhard, 1985, Control of Electrical Drives, Springer-Verlag, New York,
- 2. T. Wildi,2002, Electrical machines, drives and power systems, fifth edition, Upper Saddle River, New Jersey Columbus, Ohio
- 3. B. L. Theraja, 2005, Electrical Technology, first multi colour India, S.Chand & Company Ltd.
- 4. A. Hughes, 2006, Electric Motors and Drives Fundamentals, Types and Applications, third edition, Elsevier Ltd, British

3- Electronic Materials and Web Sites etc.

Department: Electrical Engineering





- 1. Modelica Association (2000). ModelicaTM A Unified Object-Oriented Language for Physical Systems Modeling. Tutorial Version 1.4 (ModelicaTutorial14.pdf). Available from: https://modelica.org/documents/
- 2. MapleSim Video Tutorial: Modelica Video lectures available form:http://www.youtube.com/watch?v=reehU1dzeDc.
- 3. Simulink-Matlab tutorial for beginners Video lectures available form

]	X. Course Policies:
1.	Class Attendance: -A student should attend not less than 75 % of total hours of the subject; otherwise he will not be able to take the exam and will be considered as exam failure. If the student is absent due to illness, he/she should bring an approved statement from university Clinic
2.	Tardy:For late in attending the class, the student will be initially notified. If he repeated lateness in attending class he will be considered as absent.
3.	Exam Attendance/Punctuality: - A student should attend the exam on time. He is Permitted to attend an exam half one hour from exam beginning, after that he/she will not be permitted to take the exam and he/she will be considered as absent in exam.
4.	Assignments & Projects: - The assignment is given to the students after each chapter; the student has to submit all the assignments for checking on time.
5.	Cheating:For cheating in exam, a student will be considered as fail. In case the cheating is repeated three times during his/her study the student will be disengaged from the Faculty.
6.	Plagiarism: Plagiarism is the attending of a student the exam of a course instead of another student. If the examination committee proved a plagiarism of a student, he will be disengaged from the Faculty. The final disengagement of the student from the Faculty should be confirmed from the Student Council Affair of the university.
7.	Other policies: - Mobile phones are not allowed to use during a class lecture. It must be closed, otherwise the student will be asked to leave the lecture room - Mobile phones are not allowed in class during the examination.

Head of Department Asst. Prof. Dr. Adel Ahmed Al-Shakiri Quality Assurance Unit Assoc. Prof. Dr. Mohammad Algorafi

Dean of the Faculty Prof. Dr. Mohammed AL-Bukhaiti Academic
Development
Center & Quality
Assurance
Assoc. Prof. Dr.
Huda Al-Emad



Department: Electrical Engineering





Reviewed	Vice Dean for Academic Affairs and Post Graduate Studies: Asst. Prof. Dr. Tarek
By	A. Barakat
	President of Quality Assurance Unit: Assoc. Prof. Dr. Mohammed Algorafi
	Name of Reviewer from the Department: Assoc. Prof. Dr. Radwan Al bouthigy
	Deputy Rector for Academic Affairs Asst. Prof. Dr. Ibrahim AlMutaa
	Assoc. Prof. Dr. Ahmed Mujahed
	Asst. Prof. Dr. Munasar Alsubri

Department: Electrical Engineering

Title of the Program: Communication Engineering and Networks

